


Home of the AUBURN

The New Standard



When The Best Demand The Best... They Call Diamond Back



Photo Courtesy of Al Consoli

We Sell Only DOT Approved Tires

What's Inside....

Section I	The New Auburn - The New Standard The tire that changes everything!	Page 2-3
Section 2	Wide Whitewalls - Red Line	Page 4
Section 3	Larger Rim Diameter Sizes	Page 20
Section 4	Specialty WhitewallsGeneral and specific application	Page 32
Section F	Information Section	Page 37



Photo Courtesy of Patrick Daly and Mobsteel www.mobsteel.com

Cover Photos: Top photo courtesy of Chris Ryan, bottom left photo courtesy of Henry Garcia. Center and right photos are the 600R16 Auburn Deluxe, see page 3.

Auburn Premium - Another New/Innovative Product



New Professionally Designed Molds With Period Correct Tread Style

2 Sizes Available Mid May



27.8" Height - 8" Section Width 25%" Whitewall \$249 3" Whitewall \$259 31/4" Whitewall \$269

Blackwall \$199

235/75R15 29" Height - 9" Section Width

3" Whitewall \$2593½" Whitewall \$2693¾" Whitewall \$279Blackwall \$209

* Centered Whitewalls Available

HR78X14 Coming Soon

Have fender skirts?

Δ 215/75R15 has an 8" section width - the same as 205/75R15. If you want the correct height for your car but couldn't step up in size because of the wider section width, this is your tire! Correct height for 670X15 (27.6) but narrow enough especially if you have skirts.



205/75R15 - 205/70R15 - 185VR15 Coming Soon Many more sizes to come.... stay tuned!

A "True" Radial Made In New Radial Molds With The Latest Technology

The classic car hobby is growing at a rapid pace. With the variety of parts available to the consumer, cars are approaching a state of drivability that was not possible in the past. At Diamond Back, we see the future of this market as more demanding, more driving, more group tours and again, with the proliferation of parts available, today's classic cars can be turned into serious driving machines. What we don't see is a classic tire market that is keeping pace with market demands. Products available today are the same products that were available years ago. At Diamond Back, we are moving forward with technology and innovation.

After years of listening to our customers and understanding their needs and wants, we are proud to introduce a true nostalgic radial built in new molds with the latest technology for true modern performance. If you look at any other nostalgic tires on the market, you will notice that they are built in the same factory with old, outdated molds. For our Auburn products, we chose not to follow that philosophy. We wanted to spend our money on **technology instead of licensing**. We have built our reputation on offering a product for people that expect superior ride quality. We wanted something different, something better and far superior because that's what you expect from Diamond Back!

Auburn Deluxe Radial 15-16" Sizes

Timeless Design - Latest Technology - New Radial Molds

Designed for 40s, 50s, early 60s. The true "piecrust" shoulder. 15" Sizes







Authentic Beauty Ring Available \$19.50

	TRESTE	HEGH	, h	NOTH PER	SE MI	TH AIRS	100 ×	BLAN	NINE!
	560R15	25.3	21/4	4.6	6.5				
	670R15	27.4	23/4	5.3	7.2		C/	4LL	
			3	Wider	White		F	OR	
	710R15	27.9	23/4	5.4	7.4		DET	AILS	
			3	Wider	White				
			31/4	Extra	Wide '	White			
Δ	820R15	29.3	31/4	5.8	8.2	5-7	2270	\$219	\$269
			31/2	Wide	er Whit	:e			\$279
			33/4	Extra	Extra Wide White				\$289
			4	Wide	est Wh	ite			\$299
	700R15	29.5	31/4	5.6	8	5-7	2270	\$219	\$279
			31/2	Wide	er Whit	ie .			\$289
			33/4	Extra	Wide '	White			\$299
			Δ	\\/ida	oct \A/h	ito			₹309

16" Sizes • Tu

• **Tubeless!**No tubes required!

	TRESILE	HEIGH	1 442	NO. W	St M	STA PILES	Whet*	BLARI	MAN
	550R16	26.5	21/2	4.6	6.2		Call Fo	r Details	
Δ	600R16	28.1	23/4	5	6.4	4-5	1609	\$239	\$269
			3	Wide	er Whit	te			\$279
			31/4	Extra	Wide	White			\$289
	650R16	29.3	31/4	5.2	7.3		Call Fo	r Details	
			31/2	Wide	er Whi	te			
	700R16	30.7	31/2	5.7	7.5		Call Fo	r Details	
			33/4	Wide	er Whit	te			
			4	Extra '	Wide \	White			
	750R16	31.3	31/2	5.8	7.8		Call Fo	r Details	
			33/4	Wide	er Whit	te			
			4	Extra '	Wide \	White			


· Extra Load

Load ratings equal to or greater than competition's 6 ply - 16" sizes only

• Blackwalls Feature Smoothy Sidewall

Smaller whites available by special request - non returnable. $\Delta = 600 R \, I \, 6$ and $820 R \, I \, 5$ are available now - all other sizes will arrive soon.

Our Customer Service Is The Best!




James Sales Ext. 101



Bill Chapman CEO, Founder Ext. 105



Gail Office Manager Ext. 100



Rusty Sales Ext. 113

A fourth-generation family business





Cooper, Clif and Tab

Working Harder to be Number 1!

Section 2

• Diamond Back I	
Standard Profile - Competitive Pricing	
Wide • Wider • Extra Wide Whitewalls • Redline	Page 6
Diamond Back II - Our Best Seller!	
Standard Profile 70-75 series	
Wide • Wider • Extra Wide Whitewalls • Redline	Pages 7-8
• Diamond Back III	
50-60-70 Series BFG Radial T/A - The Real BFG	
Red line • Wide Whites • Wider Whites • Extra Wide Whites	
Smaller Whites	Pages 9-10
• Trike Tires for all Trike Rears 13" - 18"	Page 11
• Short Narrow Front Tires	
135R15 - 145R15 - 165R15 - VW Sizes	Page 12
Diamond Back XL	
15"-16"-17"-18" Larger Sizes - Great Hi Boy Rear	Page 12
Vintage Mercedes	
Sizes 13" - 14" Sizes	Page 13
Diamond Back MX	
Great Mid Year Corvette Tires	
Michelin Defender	Page 14
Diamond Back Trailer Tires	
Wide Whites 6 and 8 Ply Extra Load Service	Page 15
Diamond Back LS5 High Performance	
50-60-70 Series	
Red line • Wide Whites • Wider Whites • Extra Wide Whites	Page 16
Rolls Royce-Bentley-Stretch Limos-Funeral Cars	 Page 17



Diamond Back I 14"-15"

Our Newest Offering - With Excellent Ratings

Compare Before You Buy!

UTQG 460 AA



The closest competitive tire is rated 400 BB with a maximum speed of 93 mph or a "P" speed symbol. The New Diamond Back I is rated 460 AA with speed ratings of "S" at 112 mph for all 75 series tires and "T", 118 mph for all other sizes.

You should be cautious of tires with a B traction rating (B being the first letter). The new Diamond Back I has a rating of 44 psi which makes it an excellent candidate for wider whites and extra wide whites.

Red Line



Available in 70 Series Sizes

No Smaller or Centered Whites Available Except in Red Line Sizes Listed

Prices Starting At \$169

	411.	///	4	VK.	5	V	62 67.	84
*	205/75R14	26.1	21/2	5.2	7.8	1521	5 - 61/2	\$189
*	215/75R14	26.7	2½	5.6	8.3	1664	5-7	\$199
			23/4	W	'ider	White		\$209
0	215/70R14	25.9	2½	6	8.7	1565	5½-7	\$199
		l	l			l	l	
	165/80R15	25.4	21/4	4		1201	4-5	\$169
	195/65R15	25	21/4	5.5		1279	5½-7	\$189
	205/65R15		21/4	5.8		1400	5½-7	\$189
0	215/65R15	26	21/4	6		1510	6-71/2	\$199
			21/2	W	'ider	White		\$209
0	205/70R15	262	21/2	5 6	0 2	1565	5 7	4200
U	205/70R15	26.3						\$209
•	215/70D15	240	23/4			White		\$219
0	215/70R15	26.9	21/2	6			51/2-7	\$199
	005/70045	07.4	23/4			White		\$209
0	225/70R15	2/.4	2½			1764		\$199
			23/4			White		\$209
			3	Ex	tra V	Vide V	Vhite	\$219
	205/75R15	27	21/2	53	l a	1609	5_7	\$199
	203/73/(13	27.1	23/4			White		\$209
			3			Vide V		\$219
	215/75R15	277	25/8			1765		\$199
	213//3/(13	Z1./	3			White		\$209
			31/4			Vide V		\$209
	225/75D15	20.2					51/2-71/2	•
	225/75R15	28.3	23/4					\$199
			3			White		\$209
			33/8	Ex	tra V	Vide V	Vhite	\$219

★ = Custom 428 Brand - Similar Tread

33/4

 Δ = 235/75R15 is XtraLoad

6.2 9.3 2205 6-8

Extra Wide White

Wider White

o = Available in Red Line

* Load Index Page 29

Load Ratings are at 44 psi

235/75R15 29

\$199

\$209

\$219

#1 Seller

Diamond Back II

The Best Tire...The Best Look...The Best Performance...

16" Sizes Page 21



Toyo has one of America's newest and most modern facilities in White, GA. Most sizes are built in the US but some sizes are still built in other facilities. Toyo is completing a large expansion of its US facility so that it can accommodate most of the sizes listed.

Most sizes have a UTQG rating of 620AB, making it the highest rated classic tire in the industry.

You should be cautious of tires with a B traction rating (B being the first letter). The new Diamond Back II has a rating of 44 psi which makes it an excellent candidate for wider whites and extra wide whites. With its solid shoulder ribs and non-aggressive tread style, it is, by far, the best looking tire available and it's priced lower than competitive products.

TRESTE	HEIGHT	in the second	IDTH PERC	x Clor		* ON WIND	r PRICE
185/65R14	23.4	2	5	7.3	85	5 - 61/2	\$209
185/75R14	25	21/4	5	7.1	89	4 - 51/2	\$219
195/75R14	25.5	21/2	5.2	7.6	92	5 - 61/2	\$219
205/75R14	26.1	21/2	5.4	7.8	95	5 - 7	\$229
215/75R14	26.7	21/2	5.6	8.3	98	5 - 7	\$234
185/70R14	24.2	21/4	5.1	7.5	87	41/2 - 6	\$224
195/70R14	24.8	21/4	5.4	7.9	90	5 - 61/2	\$229
205/70R14	25.2	21/2	5.6	8.3	93	5 - 7	\$224
215/70R14	25.8	21/2	6	8.8	96	51/2 - 7	\$229
		_					
185/60R15	23.8	2	5.7	7.4	84	5½ - 7	\$229
195/60R15	24.2	2	5.7	7.7	87	51/2 - 7	\$229
205/60R15	24.7	2	6	8.3	90	51/2 - 7	\$234
215/60R15	25.1	21/4	6	8.6	93	6 - 71/2	\$239
225/60R15	25.6	21/4	6.2	8.7	96	51/2 - 7	\$244
185/65R15	24.4	2	5.5	7.3	86	5 - 61/2	\$219
195/65R15	24.9	21/4	5.7	7.3	89	5 - 7	\$229
205/65R15	25.4	21/4	5.8	7.0	92	5 - 7	\$229
215/65R15	26	21/4	6	8.7	95	5½ - 7	\$239
213/03/(13	20	2/4		0.7	/3	3/2-7	ΨΖϽΪ
205/70RI5	26.3	21/2	5.6	8.2	95	5 - 7	\$229
205/70R15		Miche	elin - F	Page 14	ŀ		
215/70R15	26.9	21/2	6	8.4	98	51/2 - 7	\$234
215/70R15		Miche	elin - F	Page 14	}		
225/70RI5	27.3	21/2	6.4	9	100	6 - 71/2	\$239
205/75015	27.1	21/	I	7.0			#220
205/75R15	27.1	21/2	5.3	7.8	97	5 - 7	\$229
215/75R15	27.7	25/8	5.5	8.4	100	5 - 7	\$234
225/75RI5	28.3	23/4	5.8	8.7	102	51/2 - 71/2	
235/75R15	29	3	6.2	9.1	105	5½ - 8	\$244

* Load Index See Page 29

Wider Whites, Extra Wide Whites Page 8

Diamond Back II

Red Line



THE ST.	HEIGH	(PE)	Strip	SE SILVA	887Cr
215/75R14	26.7	5.6	8.3	5 - 7	\$234
195/70R14	24.8	5.4	7.9	5 - 61/2	\$224
205/70R14	25.2	5.6	8.3	5 - 7	\$224
215/70R14	25.8	6	8.8	5½ - 7	\$229
195/60R15	24.2	5.7	7.7	5½ - 7	\$229
205/60R15	24.7	6.5	8.3	5½ - 7	\$234
215/60R15	25.1	6.8	8.6	6 - 71/2	\$239
225/60R15	25.6	6.3	8.7	5½ - 7	\$244
215/65R15	26	6	8.7	5½ - 7	\$239
005/70015	0.40	- ·	0.0		***
205/70R15	26.3	5.6	8.2	5 - 7	\$229
215/70R15	26.9	6	8.4	5½ - 7	\$234
225/70R15	27.3	6.4	9	6 - 71/2	\$239
205/75R15	27.1	5.3	7.8	5 - 7	\$229
215/75R15	27.7	5.5	8.4	5 - 7	\$234
225/75R15	28.3	5.8	8.7	6 - 71/2	\$239
235/75R15	29	6.2	9.1	6 - 8	\$244

Wider Whites - Extra Wide Whites

Only Diamond Back offers wider and extra wide whitewalls.
& Cars prior to 1955 had wider whitewalls.

SIV	27/4	8K
205/75R14	23/4	\$239
215/75R14	23/4	\$244
205/70R15	23/4	\$239
215/70R15	23/4	\$244
225/70R15	23/4	\$249
205/75R15	23/4	\$239
215/75R15	3	\$244
225/75R15	3	\$249
235/75R15	31/2	\$254

The Diamond Back II is speed rated and designed to run at higher air pressure. When air pressure is increased, it will decrease sidewall flex. If proper pressure is not maintained, white wall edges can be damaged. When running wider white wall tires, it is very important to maintain a higher air pressure.

Tires that carry more pressure perform better, have a quicker steering response and have better heat dissipation and less rolling resistance.

SL	17/1/V	PRIC
215/75R14	3	\$254
215/70R15	3	\$254
205/75R15	3	\$249
225/70R15	3	\$259
215/75R15	31/4	\$254
225/75R15	33/8	\$259
235/75R15	33/4	\$264

Wider Whitewalls Use 40-44 psi

Specs on page 7

Diamond Back III

America's Gavorite Performance Tire

Our Number 1 Selling Product

Red Line or Wide White

For Muscle Cars and Street **Rods that Demand the Best!** Brand used for this modification BF Goodrich Radial T/A

"S" Speed Rating

Smaller whitewall widths available on request.







Available:

	• Goldline • Blueline
UTQG 440 AB	· Whiteline
This is not a SFG Silvertown.	

155/80R15	24.8	2	5	6.2	83	4-6	\$229
205/70R14	25.4	21/2	6.5	8.2	93	5 - 7	\$229
215/70R14	25.8	21/2	7	8.7	96	5½-7	\$239
225/70R14	26.5	21/2	7.2	9	98	51/2-7	\$249
215/60R14	24.2	2	7	8.7	96	6-71/2	\$249
225/60R14	24.7	21/2	7.2	9	94	6-8	\$254
235/60R14	25.1	21/2	8	9.5	96	61/2-81/2	\$259
245/60R14	25.6	21/2	8	9.8	98	7-81/2	\$269
					_		
215/70R15	26.9	2 1/2	7	8.7	97	51/2-7	\$244
225/70R15	27.4	2 1/2	7.2	9	100	6-71/2	\$249
235/70R15	28	23/4	7.6	9.5	102	6-8	\$259
255/70R15	29.1	3	8.2	10.2	108	61/2-81/2	\$264
215/65R15	26	21/4	6.8	8.7	95	6-71/2	\$249
205/60R15	24.7	2	6.5	8.2	90	51/2-71/2	\$239
215/60R15	25.2	21/4	7	8.7	93	6-71/2	\$244
225/60R15	25.6	21/4	7.2	9	95	6-8	\$254
235/60R15	26.1	21/4	7.6	9.5	98	6 - 8	\$264
245/60R15	27.1	21/2	8	9.8	100	7-81/2	\$269
255/60R15	26.8	21/2	8.2	10.2	102	7-9	\$274
275/60R15	28	23/4	9	11	107	71/2-91/2	\$284
295/50R15	26.7	21/2	10	12.2	105	8-101/2	\$299

Small Front Runners for Big-Little Matches

* Load Index Page 29

*Intended for pre 1976 vehicles only. See page 36 for more information.

Diamond Back III

America's Favorite Performance Tire

Wider Whites

	NA	>
TRESILE	NHITENP	r PRICE
215/70R14	23/4	\$249
225/70R14	23/4	\$259
215/70R15	23/4	\$254
225/70R15	23/4	\$259
235/70R15	3	\$269
255/70R15	31/2	\$279
215/65R15	21/2	\$264
235/60R15	21/2	\$274
245/60R15	23/4	\$279
255/60R15	23/4	\$284
275/60R15	3	\$294
295/50R15	23/4	\$309

BF Goodrich Radial T/A

For Muscle Cars and Street Rods that Demand the Best!

Extra Wide Whites

	IAL	
TRESILE	WHITENETH	4
(IRE)	THE THE	PRICE

225/70R14	3	\$269
215/70R15	3	\$264
225/70R15	3	\$274
235/70R15	31/4	\$279
255/70R15	33/4	\$289
255/60R15	3	\$289
275/60R15	31/4	\$299

BF Goodrich is manufactured by Michelin North America. All warranties with Michelin are voided with the addition of a redline or whitewall. Diamond Back Classics is responsible for any warranty issues.

Diamond Back III – S – BFG Advantage T/A



- Small front sizes
- Compatible tread match for larger rear sizes

TRESTE	ykl ^G		IDTH REAL	WIDTH SECTION	OHVID	AF SAL	ADED IDTH PRICE
85/70R14	24.3	21/4	5.2	7.4	87	5-6	\$224
85/60RI5	23.7	2	5.5	7.4	84	5-6	\$224
85/65R15	24.5	2	5.5	7.4	88	5-6	\$224
05//0015	242	2	,	70	00	E17 2	¢ລລດ

* Load Index Page 29

5.8

21/4

Other sizes available - Call for info

195/65R15 25 205/65R15 25.5 \$229

\$234

5-7

Diamond Back Drag Radial



All Sizes Available In Blackwall Smoothy:

ich wath of

	YK.	7/1	24.	4,,	8,
275/50R15	25.75	21/2	11.2	9 3/4	\$294
275/60R15	27.75	23/4	11.1	9 3/4	\$294
		3	Wide	r White	\$309
325/50R15	28	23/4	13.1	3/4	\$319
		3	Wide	r White	\$329

Nitto 555

Street Legal

"V" Speed Rated

Unsual Sizes For Small Fronts

Don't Overlook These!

14" - 15" - 16" - 17"

Small Front Runners

- 185/65R14 23.4" Tall Diamond Back II
 Specs and photo page 7
- 185/55R16 24" Tall Diamond Back II
 Specs and photo page 19
- 175/60R16 24.3" Tall
- 205/55R17 25.9" Tall Extra Load

Specs and photo page 19

Load Index Page 29

Trike Tires



Photo Courtesy of Santiago Chopper

Because of the diversity of trikes, Diamond Back offers all sizes of modern radials -13'' - 18'' - with the whitewall width of your choice. At 70 mph in an open cockpit, what do you want under you?

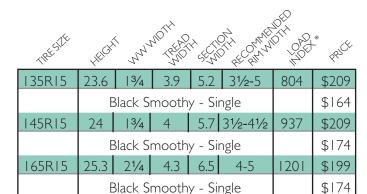
We Have Trike Tires... All Sizes... 13" thru 18"

Short - Narrow Front Tires

"T" Speed 1
Rated

135R15 - 145R15 - 165R15

- Great Hi Boy Fronts
- · VW Beetle Big-Little



Always run smaller tires at higher pressure. These tires are rated at 44 psi.

Great Match For Larger Sizes Listed Below

Diamond Back XL 15"-16"-17"-18"

"L" is for Large - Great for Hi-Boys

Compatible Tread Style With Small

15" Sizes Listed Above

- TREST	HEIGH	, hh	(PEP)	SECTI	OPL	PSE PILE	PRICE
255/70R15	29.2	3	7.5	10	112	61/2-81/2	\$249
		31/2	V	/ider	White	е	\$259
		33/4	Б	ktra V	Vider	White	\$269
265/70R15	29.7	3	8	10.4	112	7-9	\$259
		31/2	V	/ider	White	е	\$269
		33/4	E	ktra V	Vider	White	\$279
275/70R16	31.2	31/2	8.5	10.7	114	7-9	\$289
		33/4	V	/ider	White	е	\$299
255/60R17	29	21/2	8	10.1	110	7-9	\$284
		3	W	/ider	White	е	\$294
265/70R17	31.6	3	7.5	9.8	115	7-9	\$294
		31/2	V	/ider	White	е	\$299
235/55R18	28	2	6.75	9.6	100	7-81/2	\$279
		21/4	V	/ider	White	e	\$289
265/60R18	30.5	21/2	8.3	10.4	110	71/2-9	\$294
		3	M	/ider	White	e .	\$299

UTQG 440 AA "H" Speed Rated 129 mph



*Intended for pre 1976 vehicles only. See page 36 for more information.

13" Vintage Mercedes

640/700R13



Early Mercedes' were equipped with a $65 \text{mm} - 2\frac{5}{8}$ " white wall.

Brand: Vredestein Sprint Classic Built in Europe for European Cars

Mercedes Models

180

Tread Width: 4.5" Height: 25.3" Blackwall \$189 | 190 21/4 White \$238 | 200

Section Width: 7.2" 25% White \$248

ite \$248 220



The 640X13 is a European size - 24.7". The 640/700X13 at 25.3" is an excellent fitment for many classic Mercedes and many U.S. cars.

Diamond Back 13" Radials



Brands May Vary With Availability

	TRESTE	HEICHT	, the	, Prid	4 71	* 120) + ppic
	155/80R13	22.8	2	3.7	6.2	79	\$188
			21/4	W	ider V	Vhite	\$198
	165/80R13	23.4	2	4	6.5	83	\$188
			21/4	W	ider V	Vhite	\$198
	175/80R13	24	21/4	4.3	7	79	\$189
Δ	185/80R13	24.7	21/4	4.5	7.2	86	\$194
			23/4	W	ider V	Vhite	\$204

△ = Maxxis Brand

* Load Index Page 29



185/80R13 Hard to Find Size with 5/8" WW Maxxis Brand \$129

Diamond Back MX

Michelin Quality and Priced Less Than the Competition

LIMITED SIZES - LIMITED AVAILABILITY

Number One Choice For Mid-Year Corvettes

Brand Used For This Modification - Michelin

	(RESIE	vill ^G		DTH REAL	MOTH	OHVID	5-61/2	PRICE
\otimes	195/70R14	24.8	21/4	5.7	10	9IT	5-61/2	\$249
\otimes	205/70R14	25.4	21/2	6	8	93T	5-61/2	\$249
	205/70R15	26.3	21/2	6	8	96T	5-7	\$264
			23/4	١	Wide	r Wh	ite	\$274
	215/70R15	26.9	21/2	6.4	8.5	98T	51/2 - 7	\$264
			23/4	١	Wide	r Wh	ite	\$274

Whitewalls can be made smaller for proper application.

* Load Index Page 29

Diamond Back Classics is not associated with Michelin North America. All warranties with Michelin are voided and Diamond Back Classics is solely reponsible for all warranties.

Michelin Defender

- Also Available In Wide White
- Smaller Whites Available

Our tires are meant to be driven!



Photo Courtesy of Don Gordon and Volunteer Vette Productions

You've done everything...
Now get the ride and performance you expect!

Only from Diamond Back!

Extra Load Trailer Tires

Another Diamond Back First



Load Range C 6 Ply Rated Load Range D 8 Ply Rated Load Range E 10 Ply Rated

Every Diamond Back Is... A Work of Art!

TRESILE	OPO	jt _{HEICH} T	4451	* 1250	A CID	A CORT	* ASS	JRE PRICE
175/80R13	С	24	21/4	5	7	1360	50	\$204
205/75R14	С	26.1	21/2	6	8	1760	50	\$219
215/75R14	С	26.7	21/2	6.2	8.5	1870	50	\$224
205/75R15	С	27.1	21/2	6.4	8	1820	50	\$219
205/75R15	D	27.1	21/2	6.4	8	2150	65	\$234
225/75R15	D	28.3	23/4	6.9	8.8	2540	65	\$234
225/75R15	Е	28.3	23/4	6.9	8.8	2830	80	\$239
235/85R16	Е	31.7	31/2	7	9.3	3640	80	\$259

*Tread widths are wider than normal for better load distribution.

* Load Index Page 29



1960 Shasta Deluxe 19

Tallulah Belle

Courtesy of Robert Usrey



Smaller or larger whitewalls available to match your tow vehicle. Red lines, gold lines, white lines and blue lines are also available.

*Intended for pre 1976 vehicles only. See page 36 for more information.

Diamond Back LS5

50-60-65-70 Series

"T" Speed Rated

"A" Traction Rated

- Drive Fast
- Stop Fast

Wide • Wider Extra Wide Whitewalls

				<i>\(\)</i>	(× .1	DTX.	
TRESTE	YE!CY		MOLLY	D AND SECTION	(1) (N) (N) (N) (N) (N) (N) (N) (N) (N) (N	DIT **	4,
~\RE'	HEIC	44	< P(E)	Sto	OPI	P. B. S.	PRICE
215/70R14	25.7	21/2	/	8./	96	6-7/2	\$234
		23/4		ider '			\$244
		3				White	\$254
225/70R14	26.3	21/2	7.2	8.9	99	6-71/2	\$234
		23/4		Vider			\$244
		3	E	xtra '	Wide	e White	\$254
215/70R15	26.7	21/2	7	8.7	98	5-71/2	\$234
		23/4	٧	Vider	Wh	te	\$244
225/70R15	27.4	21/2	7.2	8.7	100	6-71/2	\$234
		23/4	٧	Vider	Wh	te	\$244
		3	E	xtra '	Wide	White	\$254
235/70R15	28	23/4	7.6	9.5	103	6-8	\$239
		3	V	Vider	· Wh	ite	\$249
255/70R15	29	3	8.2	10.4	108	61/2-81/2	\$244
		31/2	١	Wide	r Wł	nite	\$254
		33/4	E	xtra	Wide	e White	\$264
255/70R15	"	'H'' Ra	ted s	see p	age I	2	
265/70R15		'H'' Ra	ted s	see p	age I	2	
235/60R15	26.1	21/4	7.6	9.2	98	61/2-81/2	\$249
		21/2	\	Vide	r Wł	nite	\$259
255/60R15	27	21/2	8.2	9.7	102	7-9	\$254
		23/4	\	Vide	r Wh	ite	\$264
275/60R15	28	23/4	8.9	10.7	107	71/2-91/2	\$259
		3	٧	Vider	· Wh	ite	\$269
295/50R15	26.6	21/2	10.1	11.8	108	8-101/2	\$264
		23/4	\	Vide	r Wh	nite	\$279





* Load Index Page 29

Any warranty issues are handled by Diamond Back Classics. All warranties with Cooper tire are void.

Rolls Royce - Bentley

A Variety of Whitewalls

New Innovative Products from **Diamond Back** *Classics* #1 in Technology

Built to Drive!



All Rolls - Bentley Cars Old and New

2 20 5

	SL	8PA	2,4	is 40 br	WHIND.	PRIC			
	275/45R19	Toyo Proxes 4 Plus	W	2039	1/2" - 3/4" - "	\$359			
	255/45R19	Toyo Proxes 4 Plus	W	1984	1/2" - 3/4" - "	\$369			
	255/50R18	Toyo Proxes ST II	V	2094	1/2" - 3/4" - "	\$329			
	255/55R17	Bridgestone HL400	V	1984	1/2" - 3/4" - "	\$414			
	235/65R16	Michelin Defender	Т	1929	1/2" - 3/4" - "	\$329			
		OLD	ER	CARS					
*	235/70R15	BFGoodrich	S	1929	3/4" - "	\$269			
	*	1973 - 1985							
Δ	215/75R15	Тоуо	Т	1764	1/2" - 3/4" - "	\$249			
	Δ	1970-1974 - Replac	es 8 l	15R15 ar	nd 205R15				
	VINTAGE CARS								
0	820RI5	Auburn Deluxe	S 2	2270XL	up to 3¾"				
			- 1		I I				

O = See page 3 for information

S 1819XL

up to 3½"

Auburn Deluxe

Auburn Deluxe

Stretch - Limo Tires

16" - 17" Extra Load Tires for Stretch Limos

Also For Funeral Homes - Family Cars, Hearses, Flower Cars

We can also supply 18" and 19" Sizes



ALSO AVAILABLE

- Gold Line
- Wider Whitewalls



* Max Pressure is 50 psi

- Brand: Michelin
- All Sizes Are Rated For Extra Load
 - Load Index Page 29

Every Diamond Back Classic is... A WORK OR ART!

Section 3

16"-17"-18"-19"-20"-22" **Expanded Product Lines-More Selection**

• Diamond Back II Small 16" Sizes 205/55R17 Hard to Find 17" Front Runner	Page 19
• Large Standard Profile 16"-17"-18" Sizes Built By Yokohama	Page 20
• Small-Medium Touring Sizes 17"-18" Uniroyal Brand	Page 21
• Diamond Back HTZ 17"-18"-20" 30 Sizes Many Matching Possibilities	Page 22
Diamond Back FX Unusual Large Sizes 18"-20"-22" All New Product Line-Performance Rated	Page 23
Diamond Back P4 17"-18"-20" Our Highest Rated Tire with Many Sizes	Page 24
Nitto Invo Ultra High Performance 17"-18"-19"-20"	Page 25
• Nitto 555 G-2 Extreme Performance 17"-18"20"	Page 26
• 17" Muscle Car Sizes - Unusual Sizes Designed to replace 235/255/275/60R15	Page 27
• Diamond Back ST Unusual Large Sizes 18"-20"-22"	Page 28
Conversion Chart-Comparison Height and Width Dimensions for Converting to 17" & 18" Sizes	Page 29

More 16"-17"-18" in Section 2 • Diamond Back XL Large 16"-17"-18" Sizes ... Page 12

Diamond Back II - Smaller 16" Sizes



Brand Toyo

	TRESILE	HEIGHT	44	A PURE	SK YI		1 1 1 1 1 1 1 1 1 1 1 1 1 1 1 1 1 1 1	PRICE
0	185/55R16	24	1/4	5.5	7.6	83	5 - 61/2	\$224
0	215/55R16	25.2	11/2	7.5	8.9	94	6 - 71/2	\$239
	225/55R16	25.7	11/2	7.6	9	94	6 - 71/2	\$239
	205/60R16	25.7	11/2	6.2	8.1	91	51/2 - 71/2	\$229
	215/60R16	26	2	6.5	8.6	94	6 - 71/2	\$234
	225/60R16	26.6	2	6.8	9	97	6 - 8	\$234
	235/60R16	27	21/4	7.4	9.3	99	61/2 - 81/2	\$244
	205/65R16	26.3	21/8	6	7.9	94	51/2 - 71/2	\$234
	215/65R16	26.9	21/4	6.2	8.7	98	6 - 71/2	\$239
	225/65R16	27.5	21/2	7	9	99	6-8	\$239
	235/65R16	28	23/4	7.2	9.4	103	61/2 - 81/2	\$249

0 = Extensa HP

* Load Index Page 29 See Pages 7-8 for 15" Sizes

175/60R16 - 205/55R17 Extra Load



FANTASTIC FRONT TIRE FOR...

Rat RodsStreet Rods

Fits 5½" - 7½" Rims

• Hi-Boys • Big-Little Combos

205/55R17 25.9 13/4 7 8.4 51/2-71/2 \$234 175/60R16 24.3 13/4 5.5 6.7 5-7 \$234

24.3 | 1³/₄ | 5.5 | 6.7 | 5-7 | \$234 Δ Double-Sided White \$294

Double-Sided White \$294

△ Black Single Smoothy \$179

△ Double Black Smoothy \$239

For cars built before 1976 • For pre-1948 cars only

Need Something Special?

- Special Size
- Special Whitewall Width
- Special Application
- CALL US!

*Intended for pre 1976 vehicles only. See page 36 for more information.

Diamond Back 16" - 17" - 18"



Load Index Page 29

16" Sizes

	(IRE)	HEIGH	12	JAN THE	, ethy	21. St.	SE SIL	PR10
	235/65R16	28	23/4	6.5	9.6	103S	61/2 - 8	\$269
	225/75R16	29.3	31/4	6	8.7	104S	5 - 7	\$269
			31/2	V	√ider	White	ewall	\$279
	245/75R16	30.2	31/2	6.75	9.8	IIIS	6 - 71/2	\$274
			33/4	\vee	√ider	White	ewall	\$284
	265/75R16	31.3	31/2	7.75	10.6	116S	61/2 - 8	\$279
			3 3/4	\vee	√ider	White	ewall	\$289
	215/70R16	28	23/4	6	8.7	100T	5 - 71/2	\$269
			3	V	Vider	White	ewall	\$279
	225/70R16	28.4	23/4	6.6	9	1035	51/2-71/2	\$274
			3	\vee	√ider	White	ewall	\$284
	235/70R16	28.6	23/4	7.2	9.5	106S	6 - 8	\$279
			3	V	Vider	· White	ewall	\$289
	245/70R16	29.2	3	7.4	9.7	107S	6 - 8	\$279
			31/4	V	Vider	· White	ewall	\$289
	255/70R16	29.8	31/4	7.6	10.2	IIIS	61/2 - 8	\$279
			31/2	\vee	√ider	White	ewall	\$289
	265/70R16	30.2	31/4	8	10.7	112S	7 - 8	\$289
			31/2	\	Vider	White	ewall	\$299
0	275/70R16	31.2	31/2	8	10.7	114H	7 - 81/2	\$289
			33/4		Vider	· White	ewall	\$299

O = Different Tread Style See Page 12

Made in the USA

Larger Sizes Standard Profile

Manufacturer: Yokohama UTQG - 640 AB Brand: Mirada

17" Sizes

/.		`
TRESTE	THERE THE STATE OF	4
VIBO.	THE TY, JUN STAN SHEET SECONDS.	iRIC.

235/60R17	28.3	21/4	7.4	9.3	102T	61/2 - 81/2	\$279
		21/2	\	Wide	er Whi	itewall	\$289
225/65R17	28.6	21/4	7.1	8.9	102T	6 - 8	\$279
		21/2	\	Wide	er Whi	tewall	\$289
235/65R17	28.9	21/2	7.5	9.4	104H	61/2 - 81/2	\$279
		23/4	\	Wide	er Whi	itewall	\$289
245/65R17	29.4	21/2	8	9.8	107T	7 - 81/2	\$284
		23/4	١	Wide	er Whi	tewall	\$294
265/65R17	30.2	23/4	8.9	10.8	112T	71/2 - 91/2	\$289
		31/4	١	Wide	er Whi	tewall	\$299
245/70R17	30.3	3	7.3	10	HOT	7 - 81/2	\$279
		31/4	\	Wide	er Whi	tewall	\$289
265/70R17	31.3	3	8.3	10.6	115S	7 - 9	\$289
		31/2	١	Wide	er Whi	tewall	\$299

18" Sizes

235/55R18	28	2	6.75	9.6	100V	7 - 81/2	\$279		
		21/4	\	Vide	r White	ewall	\$289		
235/60R18	29	21/4	7.7	9.3	107H	61/2 - 8	\$279		
		21/2	V	Wider Whitewall					
245/60R18	29.4	21/4	7.8	9.8	105T	61/2 - 81/2	\$289		
		21/2	V	Vide	r White	ewall	\$299		
235/65R18	29.9	21/2	7.8	9.4	106T	61/2 - 8	\$289		
		23/4	\	Vide	r White	ewall	\$299		
265/60R18	30.3	21/2	9.6	10.7	HOT	71/2 - 9	\$294		
		3	\	Vide	r White	ewall	\$299		

16" Auburn DeLuxe

600R16 Available Now More Sizes to Come!

See Page 3

Diamond Back 17"-18" Touring

Medium Sizes - Standard Profile

Brand Used: Uniroyal Touring • High Speed Ratings • UTQG U Potod 500 AB



17" Sizes

205/50R17	25.1	11/2	7	8.4	93V	51/2 - 71/2	\$259
215/50R17	25.5	5/8	7.5	8.9	91T	6 - 71/2	\$269
225/50R17	25.9	3/4	7.8	9.2	94V	6 - 8	\$269
205/55R17		Se	e pag	ge 19)		
215/55R17	26.3	3/4	7.4	8.9	94V	6 - 71/2	\$269
225/55R17	26.8	2	8	9.2	97T	6 - 8	\$274
235/55R17	27.2	21/8	8.2	9.7	99H	61/2 - 81/2	\$279
215/60R17	27.2	21/8	7	8.7	95T	6 - 71/2	\$274
225/60R17	27.6	21/4	7.2	9	99T	6-8	\$274
235/60R17	28.1	21/2	7.5	9.5	102T	61/2 - 81/2	\$279
215/65R17	28	21/2	7	8.7	99T	6 - 71/2	\$269
225/65R17	28.5	25/8	7.2	9	102T	6-8	\$274
		18	3" Si	zes			
225/50R18	26.9	3/4	7.9	9.2	95T	6 - 8	\$284
215/55R18	27.3	3/4	7.6	8.9	95T	6-71/2	\$289
225/55R18	27.8	2	7.8	9.2	98H	6 - 8	\$294
225/60R18	28.6	21/4	7.8	9	102T	6-8	\$294

Uniroyal is manufactured by Michelin North America. All warranties with Michelin are voided with the addition of a redline or whitewall. Diamond Back Classics is responsible for any warranty issues.

Dare to

be
world that brings you
Redline, Blueline,
Goldline and Wide
Whites from 17's to 22's

Please check fitment and clearance. No Returns or Exchanges.

See conversion chart page 29



Blueline



Diamond Back HTZ

17" 18" 19" 20"

- Most Sizes are Extra Load
- Built for Speed
- Built to Carry the Load





- Any Diamond Back 17"-22" is also available in gold or white stripe.
- Summer Maximum Performance
- Exceptional Handling
- New Level of Ultimate Performace

- Brand: Sumitomo
- UTQG 300 AA A
- 30 Sizes for Matching Fronts and Rears



17" Sizes

51266											
205/50R17	25	11/2	8.3	93XL	51/2 - 71/2	\$244					
215/50R17	25.5	3/4	8.8	95XL	6 - 71/2	\$254					
225/50R17	26.1	3/4	8.9	94	6 - 8	\$269					
235/50R17	26.4	2	9.4	96	61/2 - 81/2	\$274					
215/45R17	24.6	3/8	8.5	87	7 - 8	\$249					
225/45R17	25	11/2	9	94XL	7 - 81/2	\$259					
235/45R17	25.2	11/2	9.4	94	71/2 - 9	\$269					
245/45R17	25.8	3/4	9.8	95	71/2 - 9	\$274					
275/40R17	25.6	3/4	10.9	98	9 - 11	\$279					

18" Sizes

215/40R18	24.8	1/8	8.5	89	7 - 81/2	\$264
225/40R18	25.1	1/4	9.1	92XL	71/2 - 9	\$269
235/40R18	25.3	11/4	9.5	95XL	8 - 91/2	\$274
245/40R18	25.8	11/2	9.7	97XL	8 - 91/2	\$279
255/40R18	26.1	11/2	10.2	99XL	81/2 - 10	\$284
265/40R18	26.3	11/2	10.8	101XL	9 - 10	\$289
275/40R18	26.6	3/4	10.9	99	9 - 11	\$294
225/45R18	25.9	11/2	9	94XL	7 - 81/2	\$274
245/45R18	26.7	3/4	9.6	100XL	71/2 - 9	\$279
255/45R18	27	3/4	10.1	103XL	8 - 91/2	\$289
235/50R18	27.2	3/4	9.6	97	61/2 - 81/2	\$284
255/35R18	25	11/4	10.1	94XL	81/2-10	\$294
265/35R18	25.3	1/4	10.6	97XL	9 -101/2	\$294
275/35R18	25.5	3/8	10.7	95	9 - 11	\$299
285/35R18	26	11/2	11.2	97	91/2 -	\$319

19" Sizes

285/35R19	26.9	3/8	11.2	99	91/2 - 1 1	\$389	

20" Sizes

245/35R20	26.7	_	9.7	95XL	8-91/2	\$289
255/35R20	27.1	1	9.9	97XL	81/2 - 10	\$289
275/35R20	27.8	11/4	10.7	102	9 - 11	\$299
285/30R20	26.8	1	П	99	91/2-101/2	\$309
245/40R20	27.6	11/4	9.7	99	8-91/2	\$299

* = Load Index Page 29

Diamond Back FX

Unusual Larger Sizes 18" • 20" • 22"

Beautiful, Simple, Functional Non Aggressive Tread Style

A Great Looking High Performance Rated Tire For Many Applications

"V" and "W" Speed Ratings **UTOG - 320 AA**







\$294

\$284

\$299

\$299

18" Sizes



		_					1
265/50R20	30.5	21/4	7.7	10.8	111	71/2-91/2	\$309
285/50R20	31.2	21/2	8.2	11.4	116	8 - 10	\$319
275/55R20	32.1	23/4	8	-11	117	71/2-91/2	\$319
275/60R20	33.1	3	8.7	10.6	114	71/2-91/2	\$319
			22"	Sizo			

ZZ 01263										
295/30R22	29	11/8	11	11.6	103W	10 - 11	\$339			
265/35R22	29.3	1//8	10	10.5	102W	9 - 10	\$319			

Δ Maxtrek Brand - Slightly Different Tread

* Load Index Page 29

Brand: Federal



20" Rim Courtesy of Mobsteel www.mobsteel.com

Please check fitment and clearances: No Returns or Exchanges.

Ultra High Performance 17"-18"-20"

Our Highest Rated Tire - "W" - 168 mph and "Y" - 186 mph rated

Popular Because of its Non-Aggressive Styling and Higher Ratings













All Tires are Extra-Load The Best UTQG Rating 560 AA

Toyo Proxes 4 Plus

- Better cornering
- Enhanced braking performance
- Protection from hydroplaning
- Quicker steering response





Rim Courtesy of Mobsteel www.mobsteel.com

205/50R17	25.1	11/2	8.5	93W	51/2 - 71/2	\$269
215/50R17	25.4	3/4	9.6	95W	6 - 71/2	\$274
215/45R17	24.6	3/8	8.4	91W	7 - 8	\$269
225/45R17	25	11/2	8.9	94W	7 - 81/2	\$279
235/45R17	25.3	11/2	9.5	97W	71/2 - 9	\$289
245/45R17	25.8	3/4	9.8	99W	7½ - 9	\$294
235/50R17	26.3	2	9.8	100W	61/2 - 81/2	\$289

17" Sizes

18" Sizes

| 13/4 | 10.9 | 98W |

225/40R18	25.1	11/4	9.1	92	71/2 - 9	\$279
235/40R18	25.3	11/4	9.6	95	8 - 91/2	\$289
245/40R18	25.7	11/2	9.8	97	8 - 91/2	\$294
255/40R18	25.9	11/2	10.2	99	81/2 - 10	\$299
275/35R18	25.6	11/2	10.8	99.4	9-11	\$319
285/35R18	26	11/2	11.6	101	91/2 - 11	\$329
215/45R18	25.5	3/8	8.6	93W	7 - 8	\$279
225/45R18	25.9	11/2	9	95W	7 - 81/2	\$289
235/45R18	26.2	11/2	9.8	98W	71/2 - 9	\$299
245/45R18	26.6	3/4	9.7	100W	8 - 91/2	\$299
255/45R18	26.9	3/4	10.2	103	8 - 91/2	\$309
225/50R18	26.9	3/4	9.2	95W	6 - 8	\$299
235/50R18	27.2	3/4	9.7	101	61/2-81/2	\$299

Some 19" Sizes Available 20" Sizes

295/30R20	27	1	11.9	101Y	10-11	\$359
245/35R20	26.8	-1	9.8	95W	8 - 91/2	\$289
255/35R20	27.1	-	10	97Y	81/2 - 10	\$299
275/35R20	27.6	11/4	10.9	102Y	9-11	\$329
315/35R20	28.7	15⁄8	12.6	110Y	101/2-121/2	\$349
245/40R20	27.7	11/4	9.8	99W	8-91/2	\$319
275/40R20	28.7	15/8	10.9	106Y	9-11	\$344
245/45R20	28.7	5/8	9.6	103Y	71/2-9	\$319
255/45R20	29.1	3/4	10	105Y	8-91/2	\$324

Ultra High Performance Red Lines

Late Model and Resto-Mod Muscle Cars

Luxury-Sport Ultra-High Performance

· Exceptional Dry Performance

The outer shoulder is made of large, nearly continuous tread blocks, which increase the amount of surface area contacting the road. This optimizes dry performance and cornering.

Excellent Stability

The inner shoulder has a continuous rib formed from a single, solid block. This design increases the tire's rigidity and stability. This rigid design keeps you connected to the road during hard braking and acceleration.



Bolt 'em on and feel the difference!

* Load Index Page 29

NITTO INVO "W" Speed Rated Camaro Sizes

TRESILE	HEIGHT	SENDT	, Mag	+* RE STATIO	PRICE
°245/45R20	28.7	9.65	99	71/2 - 9	\$339
°255/45R20	29	10.1	101	8 - 91/2	\$349
275/40R20	28.6	10.9	106	9 - 101/2	\$364
295/35R20	28.1	11.7	101	10 - 111/2	\$434
315/35R20	28.6	12.4	106	101/2 - 12	\$449

o = Challengers - Chargers - Chrysler 300

Corvette Sizes

245/40R18	25.7	9.7	93	8 - 91/2	\$324
275/35R18	25.6	10.7	100	9 - 11	\$359
285/35R19	26.7	11.3	99	91/2 - 11	\$424
325/30R19	26.8	12.9	105	11 - 12	\$475

Other Sizes

225/45R17	25	9	91	7 - 81/2	\$294
235/45R17	25.5	9.3	94	71/2 - 9	\$294
245/45R17	25.8	9.6	95	71/2 - 9	\$309
225/40R18	25.1	9	92	71/2 - 9	\$299
235/40R18	25.8	9.5	91	8 - 91/2	\$314
275/40R18	26.7	- 11	99 9-11		\$339
225/45R18	26	9	96	7 - 81/2	\$309
245/45R18	26.7	9.6	96	71/2 - 9	\$339
255/45R18	26.9	10	99	8 - 91/2	\$339
245/50R18	27.9	9.7	104	7 - 81/2	\$329



Photo Credit: Filthy Hustle

Diamond Back G2 Extreme Performance

17" 18" 19" 20" 30 Sizes for Matching Combos

Brand Nitto 555 G2UTQG 320 AA A



- Summer Maximum Performance
- Exceptional Handling
- New Level of Ultimate Performace
- * Load Index page 29



15	. 6 %.	~O^2	*	WED	/.
TRESTLE	HECHT WHILL	SECTION	(2)ET	APPRINS	PRICE
ν.		7" 0:	//	`	`

225/45R17	25	11/2	8.7	86	7 - 81/2	\$284
235/45R17	25.3	11/2	9.3	93	71/2 - 9	\$289
245/45R17	25.7	3/4	9.6	89	71/2 - 9	\$294
255/45R17	25.9	3/4	10.1	92	8 - 91/2	\$299
255/50R17	27.1	17/8	10.4	101	7 - 9	\$299
275/40R17	25.7	3/4	11.2	101	9 - 11	\$309
285/40R17	26	3/4	11.4	106	91/2-11	\$329
315/35R17	25.7	3/4	12.5	101	101/2-121/2	\$369

18" Sizes

			0 0120	.0		
225/40R18	25.2	11/4	9.1	92	71/2 - 9	\$289
235/40R18	25.5	11/4	9.5	91	8 - 91/2	\$294
245/40R18	25.7	11/2	9.7	93	8 - 91/2	\$314
275/40R18	26.7	3/4	10.9	103	9 - 11	\$329
285/40R18	27	3/4	11.4	101	91/2 -	\$369
295/40R18	27.3	3/4	11.8	101	10-111/2	\$379
245/45R18	26.6	3/4	9.7	100	71/2 - 9	\$324
255/45R18	27	3/4	10.2	100	8 - 91/2	\$329
295/45R18	28.3	2	11.5	100	91/2 -	\$369
255/35R18	25	11/8	10.1	90	81/2-10	\$329
275/35R18	25.6	11/2	10.9	95	9 - 11	\$339
285/35R18	25.9	3/4	11.4	106	91/2 - 11	\$369
235/50R18	27.3	3/4	9.5	100	61/2 -81/2	\$319
265/50R18	28.4	2	10.8	103	71/2 - 91/2	\$359

19" Sizes

285/35R19	26.9	13/8	11.4	103	91/2-11	\$409
305/35R19	27.4	11/2	12.3	106	10 - 12	\$419
275/40R19	27.7	11/2	10.9	105	9 - 11	\$399

20" Sizes

245/35R20	26.8	1	9.8	95	8-91/2	\$309
255/35R20	27		9.9	97	81/2 - 10	\$319
265/35R20	27.3	11/4	10.7	99	9 - 101/2	\$349
275/35R20	27.6	11/8	10.9	102	9-11	\$349
295/35R20	28.1	3/8	11.9	95	10-111/2	\$419
315/35R20	28.7	15/8	12.6	110	101/2-11	\$399
275/40R20	28.7	5/8	10.9	106	9-11	\$354
295/40R20	29.3	3/4	11.9	110	10-111/2	\$384
245/45R20	28.7	5/8	9.6	103	71/2-9	\$329
255/45R20	29.1	3/4	10	105	8-91/2	\$339
285/30R20	26.9	3/4		99	10-11	\$399

 $\Delta = 555$ Design - Slightly Different

Diamond Back 17" Muscle Car Sizes



Nitto 450

"V" Speed Rated UTQG 300 A A

TRESTE	HEIGHT	TRIP!	A CION) Post	TAS PR	Pet Parvill	PRICE.
225/50R17	26	8	9	94	44	6 - 8	\$274
255/50R17	27.1	9	10.2	105	50	7 - 9	\$289
275/50R17	27.9	10	11.1	110	50	71/2 - 91/2	\$297

Great muscle car sizes!

225/50R17 has same dimensions as 235/60R15 255/50R17 has same dimensions as 255/60R15 275/50R17 has same dimensions as 275/60R15

Please check fitment and clearances before ordering. We cannot accept any returns or exchanges.



1968 Camaro "Reloaded" Built On www.V8TVshow.com

Important Information

Directional Tires - Asymmetrical Tires What's the Difference?

Most 17", 18" and 20" high performance tires have either an asymmetrical style or a directional tread style.

- * Asymmetrical tires are designed with different designs on each side of the tread. These design differences are meant to improve the tires overall performance. For installation, these tires are marked inside and outside. All red lines or white walls are applied to the outside so that installation is never a problem.
- * Directional tires have to rotate in a certain direction so the tires are marked left and right with each side showing a

directional arrow for rotation. For each set of directional tires we produce, there are 2 for the left side and 2 for the right side. Tires produced for the driver's side or left side had the left marking symbol removed because of our smoothy process. This leaves the right marking symbol on the inside. Tires produced for the right side will have the left marking symbol left on the inside of the tire. To avoid confusion, use the directional markings on the sidewall, usually in the form of an arrow.

Diamond Back 17"-18"-20"-22"

Made in

the USA

Larger Sizes

All Sizes Rated for Extra Load *See Page 29



Rim courtesy WheelSmith www.thewheelsmith.net

Directional tread see page 27





17" Sizes

255/60R17	29	21/2	10.1	110	7 - 9	\$289
		23/4	2¾ Wider White			
275/60R17	30	3	10.8	110	71/2 - 91/2	\$294
		31/4	4 Wider White			\$299
285/60R17	30.4	3	11.4	114	8 -10	\$299
		21/	31/4 Wider White			

18" Sizes

	255/45R18	27	3/4	9.8	99	8 - 91/2	\$289	
	295/45R18	28.3	2	11.4	105	91/2 - 11	\$299	
	255/50R18	28.1	2	10.2	106	7 - 9	\$329	
Δ	245/55R18	28.6	21/8	8.5	102V	7 - 81/2	\$294	
	255/55R18	29	21/4	10.2	109	7 - 9	\$289	
			21/2	Wide	er Whit	e	\$299	
	255/60R18	30	21/2	9.9	112	7 - 9	\$294	
			23/4	Wide	er Whit	e	\$299	
	285/60R18	31.3	25/8	11.3	116	8 - 10	\$299	
			31/8	Wide	r Whit	e	\$309	
	A = Clighthy Different Treed							

Toyo Proxes ST II

"V" Speed Rated - 149 mph UTQG 420 AA

Smaller Whites Available

20" Sizes

315/35R20	28.6	5/8	12.2	110	101/2 - 12	\$339
255/40R20	28	11/4	10	101	81/2 - 10	\$299
275/40R20	28.7	15/8	10.7	106	9 - 11	\$299
295/40R20	29.3	3/4	11.7	106	10 - 111/2	\$299
255/45R20	29	3/4	9.9	105	8 - 91/2	\$289
265/45R20	29.4	3/4	10.2	108	8½ - 10	\$299
275/45R20	29.7	2	10.6	110	81/2 - 10	\$299
295/45R20	30.4	21/8	11.6	114	91/2 - 11	\$299
245/50R20	29.7	2	10	102	7 - 81/2	\$299
255/50R20	30	2	10.2	109	7 - 9	\$299
265/50R20	30.4	21/4	10.8	Ш	71/2 - 91/2	\$299
285/50R20	31.2	25/8	11.4	116	8 - 10	\$299
305/50R20	32	27/8	12.1	120	81/2 - 11	\$309

22" Sizes

265/35R22	29.3	11/8	10.5	102	9 -10	\$329
285/35R22	29.8	13/8	11.2	106W	91/2 - 11	\$349
265/40R22	30.3	11/2	10.5	106V	9 - 101/2	\$339
285/40R22	31	3/4	11.1	110V	91/2 -	\$369
305/40R22	31.6	2	12.1	114V	10 - 12	\$329
265/45R22	31.4	2	10.3	109V	81/2 - 10	\$339
285/45R22	32	21/8	11.1	114V	9 - 101/2	\$329
305/45R22	32.8	23/8	11.8	118V	91/2-111/2	\$329

Please check fitment and clearances: No Returns or Exchanges.

If You Are Changing To 17" or 18" Rims, This Chart Could Be Useful

Conversion Chart For 17" - 18" Rims

	Tire Size	Height	Section Width		Tire Size	Height	Section Width		
4" 15" 17" 17" 18"	195/70R14 195/65R15 215/45R17 205/50R17 225/40R18	24.8 25 24.8 25.1 25.1	7.8 7.8 8.3 8.3 8.9	15" 15" 17" 17" 17" 18"	225/70RI5 255/60RI5 235/55RI7 215/60RI7 255/50RI7 235/50RI8	27.4 27.2 27 27.2 27.1 27.3	9 9.3 10.2 8.6 10.2 9.5	SPEED S	H 130
4" 5" 7" 7" 8"	205/70RI4 205/65RI5 225/45RI7 235/45RI7 235/40RI8	25.4 25.4 25.2 25.4 25.5	8.2 7.9 8.8 9.3 9.5	15" 15" 17" 17"	235/70RI5 275/60RI5 235/60RI7 215/65RI7 275/50RI7	28 28 28.1 28 27.9	9.5 . 9.4 8.7 .	Q 99 R 106 S 112 T 118	V 149 W 168 Y 186
14" 15" 15"	215/70R14 215/65R15 225/60R15	25.8 26 26.1	8.7 8.7 9.5	18" 18" 18"	235/55R18 265/50R18 295/45R18	28 28.4 28.3	9.6 10.6 11.5	REDET POUNDS	NDEX POUNDS
15" 17" 17" 17" 18" 18"	235/60RI5 2I5/50RI7 245/45RI7 225/50RI7 225/45RI8 245/40RI8	25.6 25.7 25.7 26.1 25.9 25.7	8.7 8.7 9.4 8.9 8.8 9.7	15" 17" 17" 17" 18"	255/70RI5 235/55RI7 255/60RI7 235/65RI7 235/60RI8	29.1 29.1 29 28.9 29	10.2 9.5 10.1 9.4 9.3	87 120 88 1235 89 1279 90 1323 91 1356 92 1389	107 2149 108 2205 109 2271 110 2337 111 2403 112 2469
14" 15" 17"	225/70R14 245/60R15 215/55R17	26.5 26.6 26.3	9 9.8 8.9	15" 17" 18	265/70RI5 245/65RI7 245/60RI8	29.6 29.4 29.4	10.7 9.8 9.8	93 1433 94 1477 95 1521 96 1565	2535 4 260 2679 2756
17" 18" 18"	235/50RI7 245/45RI8 275/40RI8	26.3 26.6 26.6	9.4 9.7 10.9	15" 17" 17"	265/75R15 245/70R17 265/65R17	30.4 30.3 30.2	10.7 10 10.8	97 1609 98 1653 99 1709	
15" 17" 17" 17" 18"	215/70R15 225/55R17 215/60R17 255/50R17 235/50R18	26.9 27 27.2 27.1 27.2	8.4 9 8.6 10.2 9.5	17'' 18 18''	285/60RI7 255/60RI8 265/60RI8 • Other Lai	30.4 30 30.5		100 1764 101 1819 102 1874 103 1929 104 1984	120 3086 121 3197 122 3307 123 3417
18"	285/40R18 255/45R18	27.2 27 27	11.4	17'' 18'' 18''	265/70R17 255/60R18 285/60R18	31.3 31.1 31.3	10.6 10.2 11.3	105 2039 106 2094	

A Tire Size Cross Reference Chart You'll Find Handy

If you have an older classic car, you probably know the car's original tire size, but not how to cross reference it to a modern tire size. Or, maybe you know the diameter of the tire you want. I've prepared a table here for you to use as a quick reference. Notice that as you read across, each

line represents the same basic tire size, <u>all the way from left to right</u>. You might want to make a copy of this chart and tape it to your tool box or inside a cabinet door, where it will be easy to get your hands on whenever you need it.

Diamond Back Classics Tire Size Conversion Table								
1950's	1960's	Average Height	1970's	Average Height	Modern Radial	Average Height		
750-14	775-14	26.8"	F78-14	26.5"	205-75R14	26.1"		
800-14	825-14	27.4"	G78-14	27.2"	215-75R14	26.7"		
640-15	735-15	26.5"	E78-15	26.3"	185-80R15	26.7"		
670-15	775-15	27.5"	F78-15	27.4"	205-75R15	27"		
710-15	815-15	28"	G78-15	27.8"	215-75R15	27.6"		
760-15	845-15	28.6"	H78-15	28.3"	225-75R15	28.1"		
800-15	900-15	29.5"	L78-15	29.3"	235-75R15	29"		
Questi	ons? Diai	nond Bac	k Classic	s Help Lir	ne: 888-922	2-1642		

Section 4

SPECIALTY SIDEWALL DESIGNS

 Lincoln Continental Mark III IV V Correct Sidewall Designs 1969-1979 models 	Page 31
Blackwall Smoothies	
Very Popular Blackwall	Page 32
Smaller Whitewalls for Cars after 1962	Page 33
• The Beauty Bar	Page 33
 Specialty Whitewall for 60's & 70's Luxury Car 	' C
Cadillacs and Lincolns	
• 1965 - 1966 Thunderbird Red-White	 Page 34

Lincoln Specialty Tires

For Lincoln Year Models 1969-1979



Continental • Mark III Mark IV • Mark V

235/75R15 Auburn Premium

See page 2 for information

Height 29" • Section Width 9"
"T" Speed Rated • Price \$259
Jubilee Style \$269

Fitment Chart 1969-1979

Highlighted Sizes Are Michelin

YEAR	MODEL	ORIGINAL SIZE	OPTIONAL SIZE
1970	Continental	915-15	225R15
1970	Mark III	225R15	
1971-72	Continental	225R15	
1971-72	Mark III-IV	225R15	

1973-75	3-75 Continental 230R15		235/75R15			
1973-75	Mark IV	230R15	235/75R15			
1976 - 78 Jubilee 2-Stripe Style						
1979	1979 Continental		LR78-15			
1979	Mark V	225R15	LR78-15			

Footnote: Sizes 225R15, 230R15 These are European metric sizes Michelin used for their earlier products. All sizes were the same dimensions as size 235/75R15.

The Auburn Premium has a similar tread style to the OE Michelin used from 1970-1979.

Lincoln was the first American car company to use a Michelin tire as original equipment. From 1970-1972, Michelin supplied Lincoln with the size 225R15 with a 3/8" white stripe for the Mark III, Mark IV and the Continental. From 1973-75, the size was changed to 230R15, still using the 3/8" white stripe. The 225R15 and 230R15 were almost identical in dimensions. From 1976-1978, no Michelins were used. For that time period, Lincoln was using newly developed domestic radials in small whitewalls but the optional

whitewall style of that period was the Jubilee style. This style featured a two stripe design with a 1 1/4" whitewall and a 1/4" white accent stripe on top. We have the correct dimensions recorded for exact reproduction of this unique and distinctive style. In 1979, Lincoln went back to the 225R15 Michelin, this time with a 3/4" whitewall. This style can also be reproduced here also. The new Auburn Premium radial has a tread style that is almost identical to the original Michelin design.

Blackwall Smoothies

"The black wall with a face-lift"





Blackwalls don't have to look boring. Our *Smoothies* ™ are the sharpest looking blackwalls ever... high performance radials *completely cleaned of all lettering*. These smooth-sidewall tires look absolutely great shined-up without all that distracting lettering on the sidewall. If detailing is your thing, *Smoothies* ™ are your tires. They look terrific on a rod or custom.

Take The "Bla" Out Of Black

- Most catalog sizes
- All lettering removed and sidewall polished to a smooth surface
- No material is removed from the sidewall
- No unwanted or inappropriate names
- Gives your tires a nice, clean look
- You are able to use a finish of your choice! You can choose between flat, satin, semi-gloss or glossy. Please note that all smoothies leave the factory with a satin finish. You can go to your local retailer and purchase the finish of your choice.

No more boring, unsightly black tires

To determine the Smoothy price take the catalog price less \$50 per tire.

For Pre 48 Cars

Our smoothy process removes all lettering from one tire sidewall.

Smoothies are designed for pre 1948 cars. For cars after 1948, Federal law requires that we leave all required DOT information on the tire's sidewall. This information will be located in the lower bead area.



Odd Rodd Creations, Builder Rusty Jackson

Smaller Whitewalls

The last year for the wide-whitewall was 1962. THE BIG THREE changed to the new whitewall standard I'' wide spaced I'' from the edge of the rim. We can reproduce this size or any specialty width you need.

The I" whitewall was the most popular style ever.

215/75R15 I" White

1.3" White

I.6" White

235/75R15 I" White

1.6" White

2" White



1.6" White

See Cadillac style chart on next page

I''White

Catalog Pricing

The Beauty Bar



- 5/8" wide raised ring on the outer edge of the whitewall
- Add a touch of elegance
- Gives radials a bias ply look
- Available on most catalog items
- Price-Add \$19.50 per tire
- Only from Diamond Back

Every Diamond Back Is...
A Work of Art!



Specialty Wall Designs

For 60's - 70's Luxury Cars





Style C - Triple Stripe

Cadillac Fitments

1962-1964 I''Wide 1965-1966 Style C 1967-1970 Style A 1971-1974 Style B 1975-1976 2''Wide 1977-1978 1.6''Wide

235/75R15 Style A-B

Auburn Premium \$269 Toyo also available \$254

235/75R15 Style C

Auburn Premium \$279 Toyo also available \$264

Special request? We can duplicate all whitewall designs!

Every Diamond Back Is... A Work of Art!

Special Design: 1965-1966 Thunderbirds



This Red-White combination has the same dimensions as the original equipment 815x15 Firestone Deluxe Champion

215/75R15

Diamond Back II \$269 Page 7 Auburn Premium \$289 Page 2

^{*} Other sizes available upon request

IMPORTANT INFORMATION



* Cleaning Tips (NO bleach)

One of the first things you will notice is that Diamond Back Classics are extremely easy to clean. Most whitewalls turn dingy or yellow because of the leaching of chemicals (mostly anti-oxidants) into the white material. Because our process uses a butyl lining to stop chemical leeching, you only have to clean the surface dirt. We recommend frequent cleanings with an abrasive cleaning pad. A fine or medium sanding sponge works well. These are available at most hardware stores.

Any good cleaner works OK - Castrol Super Clean, 409, Simple Green, Greased Lightning - just to name a few. Avoid cleaners that contain bleach. Prolonged use of these cleaners can "dry" the whitewall surface. Do not use products such as Armor All on whitewall. This could cause slight discoloration. Whitewall surfaces tend to "dry" with time, heat, ozone, etc. A vigorous cleaning periodically will get rid of the dry surface and help maintain the tire's beauty. Don't be afraid to scrub.



Air Pressure

Modern p-metric radials are designed for higher air pressure. This reduces rolling resistance, reduces heat build-up, and improves your car's steering response. It also helps prevent damage to your whitewalls. Because of so many applications, specific air pressures cannot be recommended. A good setting for most applications is 35 psi COLD. Remember, air pressure fluctuates with temperature change - frequent pressure checks are recommended, especially when beginning a long trip.

For the street-rodders who frequently use smaller front tires and for the resto-rodders who select smaller tires to achieve that "certain look," we recommend higher air pressures. Diamond Back offers a large variety of smaller radials designed for higher air pressures – i.e. "H" or "T" speed rated. Remember, your front tires do most of the work. Tires designed for higher pressure (40-44psi) should be considered.

RETURN INFORMATION

Item must be returned in new condition within 30 days after receipt and the customer pays freight both ways. If item is opened but returned within 30 days, customer pays freight both ways and a 15% restocking fee. If item is damaged by the customer or one of his agents, such as a tire installer, there is no return. If tire is damaged by a carrier, such as UPS, do not accept.

- No Returns On 17"- 18"- 19"- 20"- 22" Sizes Please Measure Carefully
 - No Returns Or Exchanges On Special Widths Or Non-Catalog Items

The Use Of Tubes

Never run tubes. That's like stepping back 40 years in technology. If you still insist on bias ply tires, just make sure they're tubeless. The chance of a tube failing is much greater than a tubeless tire failure. Why? Tubes create heat and friction, and don't dissipate heat well...and a tire's worst enemy is heat. Also, over

time, tubes "grow" and become too large, and they actually develop creases — and then they split. If a tube is punctured or fails, air loss is immediate, giving you little or no time at all to react. Often, a tubeless tire can be driven for a while with a puncture.

CAUTION: If you must use tubes carefully examine the inside liner of the tire and remove any manufacturers labels. If not removed, these labels could cause a tube failure resulting in rapid loss of air.

What About Mixing Bias Ply Tires With Radials?

My first question is, "Why would you want to?" But yes, you can drive the car down the road but remember in the event that you must execute a serious emergency maneuver, you can easily lose control of the car and the results could be disastrous. The two

different tires have vastly different handling characteristics, and a loss of adhesion in either the front or rear could mean loss of control. The difference in the performance characteristics of the two types of tires is enormous. So this is an unsafe practice.

How to Solve Balance Problems

Balance issues almost never occur with our products but if they do, here are some helpful tips.



Always check rim tolerance. If you have purchased new rims that does not insure that they are perfect. There are two components of a rim, the hoop and the center. If these two components are not welded together perfectly, you could experience a situation in which the tire looks to be out of round or crooked.



Beware of the center hole of the rim. The center hole has no function and many times, especially with new rims, the center hole can be slightly off center. What centers a rim are the bolt holes, not the center hole. Most modern tire stores have mounting hardware to center the tire/wheel assembly onto the balancer using the bolt holes, not the center hole. This is referred to as lug centric balancing. Always use this method!



Minor problems can be solved by breaking the tire off of the wheel, rotating the tire 180 degrees on the wheel, re-lubricate the tire beads to insure proper seat and re-balance. This procedure can really help.



Always use qualified shops that have well calibrated equipment!

WARNING!Avoid Rim Damage During Mounting

Always mount from the side with the shortest distance to the drop center.



* Important Consumer Information

The Tread Act of 2000 requires tire manufacturers to permanently mold certain information on both tire sidewalls. This information is the same on both sidewalls. Because of our process, this information is removed from one sidewall only. This information includes tire size, maximum pressure recommendations, size, brand, the word "radial" and the manufacturers DOT number:

The National Highway & Safety Administration (NHTSA) has allowed us to continue to produce tires for vehicles built prior to 1976. That Federal standard is FMVSS109. All tires for vehicles manufactured in or after 1976 must comply with standard FMVSS139, which requires different labeling. This standard is more stringent on performance testing; meaning tires are subjected to higher speeds to achieve certification. Ironically, Diamond Back, because of its process,

uses only tires that are certified to the higher performance standards of FMVSS139. The majority of tires sold by the competition cannot make this claim. If their product description specifies "for pre 1976 vehicles", those tires are labeled and tested under the less strenuous standards of FMVSS109. Remember, all tires that Diamond Back uses have been certified under the new, more stringent performance and endurance standards. *FMVSS139 (Tread Act of 2000). Our finished products have been submitted and passed 100% for endurance and speed testing for the latest standard.

Unfortunately, we can not knowingly accept orders for vehicles built after 1976. Why? It's a labeling issue. Please specify the intended vehicle fitment, including year manufactured, make and model when ordering.

Our Hassle Proof Warranty

Diamond Back has become the choice of informed buyers. Our quality control is so strict that warranty issues seldom arise. If they do, we want you to understand the exact terms of our warranty. Tire warranties for the "life of the tread" are empty and tell you nothing. We want to be more specific.



Limited Warranty Terms

- All Diamond Back Classics are guaranteed for 4 years against defects in workmanship and materials.
- · Warranty does not include tires run out of alignment, abuse, underinflation, incorrect sizing or damage caused by improper mounting procedures. Limited warranty does not include road hazard.
- · Warranty applies only to the original purchaser.
- · Warranty does not cover stains caused by stacking or other topical stains caused by neglect.
- · All warranty items honored by Diamond Back Classics not original manufacturer.
- · Extended warranty covers road hazard.

Terms of limited 4-year warranty - Pro-rata cost replacement:

Time	Replacement Cost	Time	Replacement Cost
I year	no charge	3 years	50%
2 years	25%	4 years	70%

• Pro-rata replacement based on current price.

· Freight charges are pro-rata



Optional Extended Warranty – * Road Hazard – 4 Year Coverage

\$9.50 | 13" - 15" Sizes

\$12.50 16" Sizes

\$15.00 | 17" - 18" Sizes

Larger Sizes N/A

- * Unrepairable tires due to road hazard - i.e. cuts, snags, sidewall damage.
- Return of damaged tire may not be necessary
- Claims can be handled with digital pictures in some cases

Terms of Extended Warranty

Time Replacement Cost Time	Replacement Cost
I year no charge 3 years 2 years no charge 4 years	no charge 50%

* Simple, repairable punctures not included

A SMART CHOICE!



The Name Game: Things Are Not Always As They Appear

Did you ever buy tires for your classic car from a specialty tire company, with a "Big Brand Name" on the sidewall? I'm sure you felt good about that. After all, you thought you bought the best. Or wait a minute...did you? Like most folks, you assumed you bought a tire made by the tire company whose name is on the sidewall. Well, if it was a whitewall, redline, or similar specialty sidewall tire with a big manufacturer's name on it, it's unlikely that they made it! Here's what I'm talking about:

The big-name U.S. tire manufacturers are always taking old molds out of service for various reasons. When they are no longer useful to those big-name companies, they are often sold. These molds are then replaced with new ones that operate better and make a better tire. So who buys those old molds? Classic tire companies, among





others. The molds are then placed in small factories, many of which are in foreign countries. Now they're made privately, but with that big brand name still on the side. It's all legal. But the tires are not made by who you think.

I'll just say this: Radial tires have to be precisely built, and the molds must operate perfectly, so I don't think it's a good idea to re-use molds that are outdated. The truth is, the major manufacturers won't use outdated equipment.

So the original radial tire molds are taken out of production, and they are sold. They are then used by a small manufacturer to make tires with the big company's name still on them, which they do under license. So just don't assume the name on the sidewall tells you who made the tire. It doesn't. Always ask.

Removing Tire Blue Protectant

The blue protectant that we use on our tires is water soluble. In order to remove it, simply soak the tire with water and let it sit for a few minutes. All blue should dissolve. If some blue is left, use a wet sponge and scrub. No cleaning solution is needed and in fact, it could create more difficulties. Do not use soap.

Reminder - Order Early

All Diamond Backs are made to order because there is no inventory. Finished tires stored in a warehouse are susceptible to getting dusty, dirty or getting scuffed. Our whitewalls are brilliant white and built to stay that way. Please order

early to allow us time to build your tires. Average delivery time is 2-3 weeks. Diamond Backs are worth the wait! Just ask someone who has them or log on to the many chat rooms available. Ask about our tires!



Do Not Lean or Stack Whitewalls

Whitewalls are susceptible to staining. Most whitewalls that are damaged are due to leaning or stacking. New tires are loaded with a variety of chemicals, and they will still have a small residue of mold release used by the manufacturer. These chemicals will permanently stain your whitewall. Once it is stained, it will remain yellow and cannot be cleaned. Whitewalls require extra caution when handling or storing. Handle with care!



To measure whitewall width, the tire must be inflated. Due to a number of factors, widewall widths may vary up to 1/16 of an inch. Whitewall width may vary slightly due to rim flange coverage. Not all wheel flanges are the same.







Ride Meets Style

Wide Whites Redlines Goldlines Bluelines and Many More

Home of the AUBURN

The New Standard